# Liberty MDrive 42mm Rotary Stepper Motor

CANopen NEMA 17 integrated 1.8° 2-phase stepper motor & control electronics

## **PRODUCT OVERVIEW**

Robust Liberty MDrive (LMD) CANopen products integrate 1.8° 2-phase stepper motors with I/O, motion controller, drive electronics, and encoder delivering hMT closed loop performance.

hMT closed loop performance is available in products with either a multi-turn absolute encoder or incremental magnetic encoder. Closed loop performance maintains functional motor control to prevent loss of synchronization, offers variable current control, torque control, and use more of the motor's full torque range.

Multi-turn absolute encoders may benefit users by retaining position information when powered down. This can eliminate homing routines and reduce setup time at system startup.

CANopen products support CiA 301 and 402 Device Profile for Drives and Motion Control. Direct configuration via either an included GUI or Layer Setting Services (LSS) simplifies interface to CANopen networks.

Especially well suited for industrial applications, products include an IP65 rated version with circular M12 connectors.

Liberty MDrive products can reduce machine complexity, size and cost in many stepper and servo motor applications. Their high degree of integration can increase system reliability by reducing the number of individual components, eliminating multiple potential failure points.





### **FEATURES AND BENEFITS**

- Compact NEMA 17 1.8° 2-phase stepper motor integrated with control electronics, including programmable motion controller
- Two (2) connection options available: Pluggable terminal and M12 circular. Pluggable model is IP20 rated, M12 circular connector model is IP20 or IP65 rated with proper motor shaft sealing
- Available in 1, 2, or 3 stack lengths
- CANopen CAN Bus 2.0b Active
- CiA 301 CANopen application layer and communication profile
- CiA 402 CANopen device profile for drives and motion control
- User interface available for download, providing quick & easy commissioning
- Multi-turn absolute or incremental magnetic encoder options
- Operating temperature of -20 to 50 °C (-4 ... 122 °F)
- Nominal operating voltage: 24/48 VDC Maximum Current: 2.0A
- User selectable Temperature Warning (Range: 0° - 84° C (32° - 183.2° F))
- 4 year conditional warranty



Additional setup, quick reference information, and supporting documents are available for download from the Novanta IMS download website <a href="https://novantaims.com/dloads/">https://novantaims.com/dloads/</a>

Three-dimensional depictions of this product are available for download from https://novantaims.com/dloads/3dconfigurator/





To select from the available features and build the LMD integrated stepper motor to fit your needs, use the Novanta IMS part number builder, available online at <a href="https://novantaims.com/resources/part-number-builders/">https://novantaims.com/resources/part-number-builders/</a>



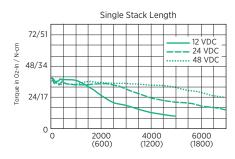
## LMDA•42 CANopen

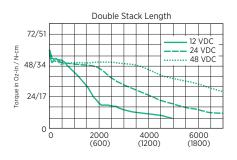
## **Motor Performance**

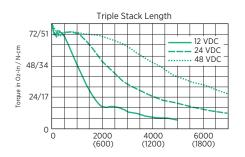
Motor	Stack length	Single	Double	Triple
Lielding towns	oz-in	44	58	88
Holding torque	N-cm	31	41	62
Detent torque	oz-in	1.7	2.1	3.5
	N-cm	1.2	1.5	2.5
Determinantia	oz-in-sec <sup>2</sup>	0.0005	0.0008	0.0012
Rotor inertia	kg-cm <sup>2</sup>	0.038	0.057	0.082
Dadiel land limit contour of shaft	lbs	8.5	8.5	8.5
Radial load limit, center of shaft	kg	1.2 1.5 0.0005 0.0008 0.038 0.057 8.5 8.5 3.8 3.8 10 10 4.5 4.5	3.8	3.8
A : 11	lbs	10	10	10
Axial load limit @ 1500rpm (5000 full steps/sec)	kg	4.5	4.5	4.5
Maint (material driver)	oz	13.6	16.0	18.4
Weight (motor+driver)	g	385	454	522

## LM•42 NEMA 17 Speed Torque

Test conditions: 100% current with damper simulating load







#### Accessories

	Description	Length feet (m)	Part Number		Description	Length feet (m)	Part Number
	Communication Converter USB-pluggable CANopen converter to set/program communication parameters in 32- or 64-bit Windows®. Includes: CAN dongle, terminating resistor, and pre- wired mating cables				Straight Configuration Cordsets (IP65) Shielded cables pre-wired with straight M12 mating connectors		
					I/O cordset w/ leads, mates to 12-pin male connector	10.0 (3.0)	MD-CS610-000
	Mates to DB9 connector	6.0 (1.8)	MD-CC501-000		Power cordset w/ leads, mates to 4-pin male connector	10.0 (3.0)	MD-CS620-000
	Mates to M12 5-pin female connector	6.0 (1.8)	MD-CC502-000		Communication cordset w/ leads, mates to 5-pin male connector	10.0 (3.0)	MD-CS650-000
	Back-up Battery Pack for Absolute Encoder Models Extend stored position data up to 5-years for 1 to 6 LMDs with absolute encoder			Right Angle Configuration Cordsets (IP65) Shielded cables pre-wired with right angled M12 mating connectors			
The same of the sa	Battery pack, DIN- rail mount. Uses 3 AA batteries, not provided	_	ICP0531		I/O cordset w/ leads, mates to 12-pin male connector	10.0 (3.0)	MD-CS611-000
	LMD mating cable(s) with crimp connector to flying lead end	3.3 (1.0)	PD02-0531-FL1		Power cordset w/ leads, mates to 4-pin male connector	10.0 (3.0)	MD-CS621-000
	PLC mating cable with crimp connector to flying lead end	3.3 (1.0)	PD04-0531-FL1		Replacement Mating Cor Kits for pluggable produc		IP20)
	Daisy Chaining Products (IP65) Connect multiple CAN units together in sequence with Y cable. The termination plug, sold separately, is required at end of run			-	Includes one 2-pin power mate, and two 7-pin multifunction mates	_	CK-15
600	Y cable mates to M12 communication connector	0.3 (1.0)	MD-CS660-000		Cable Accessory Kit (IP6: Kits for M12 products	5)	
	M12 bus termination (resistor) plug	_	PLG-M12TP		Includes two M12 screw plugs and one sealing cap	_	CK-16

IMS-PO-LMDA-42R\_A.pdf